Activities for Colors

Find the Color

On the top of a piece of paper write classroom. Select a color. Now you must look all around the classroom for 10 things in that color. Each time you see something that color, draw it. (You can also label it in the target language.) Once you have 10 things on your paper, pick another color and start a new sheet of paper. Look for 10 things in that new color. Keep playing until you've gone through the entire list of colors. At the end, you will have a rainbow of papers and colors. This game can also be played with partners.



Exchange Places

Students are in a circle. Each student is given a magic marker of a different color. Students say in the target language what color they have. The student in the center of the circle names two colors. Students having these two colors must exchange places as the student in the center tries to take the place of one of the students in the outer circle.



Balloons, Balloons

Blow up at least 50 balloons and put symbols and numbers on some of the balloons. Let the balloons float around the classroom. In English, the teacher then asks questions relating to the different balloons. The balloon color is given in the target language and the numbers may also be given in the target language. Sample questions include the following: Which color balloon has the star on it? What does the *red* balloon have on it? Which color balloon is the smallest? How many blue balloons are there?



Guess the Color

Students are given a 3X5 card with a color in the target language written on it. Taking turns, each student must touch three things of that color in the room. The class guesses which color the student has on his/her card.



Color Bingo

On a sheet with nine spaces, students color each space with a different color. The teacher calls out the colors in the target language, and the students mark that color on their sheets with an X. When a student has marked all squares in a row horizontally, vertically, or diagonally, he/she wins.



Color Charts

Have two color charts and two teams. Ask the first person in each group to go the color chart. The teacher calls out the color in the target language and the first to point to the color gets a point for his/her team.



Color Questions

- What color do you like best?
- What color is you shirt, pants etc.?
- What colors are the United States flag?



Rainbow of Colors

Mini Rainbows

- Duplicate rainbows for children.
- Have the students color the rainbows and cut them out.
- Tape or staple a wooden tongue depressor to the back of the rainbow to use as a handle.

Color Wheel

• Have the students create their own color wheel.

Rainbow to Drink

- Make three red, blue, and yellow ice cubes by freezing water mixed with food coloring. Make a pitcher of lemonade. Let students select the ice cubes they want in the lemonade.
- What happens to the lemonade? Students can write individual accounts of what happened or a class story could be written.

My Rainbow

- Color your rainbow with the special colors that make up just you. No two rainbows are exactly alike because no two people are exactly alike.
- Color your rainbow as follows: Color of your eyes, Color of your hair, Color of your skin, Your favorite color, Your favorite food color.

Tissue Paper Rainbows

• Outline a rainbow on tagboard. Then cut a supply of 2" paper squares from colored tissue paper. Wrap each square around a pencil eraser, dip in glue, and stick to the tagboard. When finished, punch a hole and hang from your classroom sky.

Rainbow activities taken from a sample teaching unit The Rainbow Colors done by Zoe Louton, Judy Brinkman and Linda Schmit .



Color the Picture

Have a picture. The students are in partners. One person tells his/her partner in the target language how to color the picture.



Color Cards

Give each student color cards (one 3x2 card for each color). Listen to the color song from <u>Sing, Laugh, Dance and Eat Tacos</u>. Have the students hold up the color cards as they are mentioned in the song. The teacher may also call out a color and have the students hold up the correct color card.



Color "Masters"

Practice colors using paintings from famous artists. On a higher level, students may discuss the colors and even the scenes they see in the pieces.



Categories

An envelope activity where students categorize images of objects into color groups.



Color Tri

The teacher divides the class into groups of the cards (11 colors in all). The teacher names a segroup must find those three colors in the order says, "Rojo, verde, y blanco." The teams nee white cards in that order. Each team member observes the cards as they are held up.

given a set of color s in Spanish. Each For example, the teacher up the red, green, and to a card. The teacher



Color T

Teacher models the activity for the students by touching something in the room that is that co students to come forward. When the teacher to certain color ("Toquen el color (rojo)."). (Reguerde", and "café"), the three students will ecolor and touch the object. Next, have the who teacher calls out the command in Spanish. (Ea Periodically, the teacher should ask individual

panish and then
er chooses three
ouch something of a
zul", "amarillo",
in the room that is that
in finding items as the
nd his/her own object.
he/she is touching.




Colors and

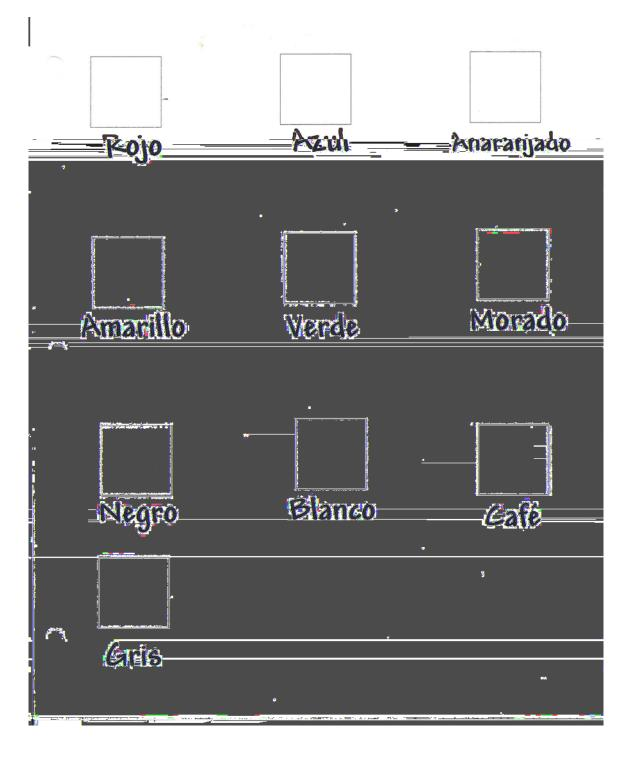
Use international flags to practice color recall. colors in the target language and then explain colors.


sonal flags labeling g for the choice of



color these (they do not have to be typical colors of animals – in fact the crazier the better). They use these to reviews numbers and maybe even animals.







LOS NUMEROS

Los Colores y Los Numeros

(COLORS AND NUMBERS)

Draw a line from the Spanish word to the English meaning.

31

LOS COLORES

ROJO	BLUE	DOS	1
VERDE	RED	CUATRO	3
MORADO	ORANGE	SEIS	5
NEGRO	GREEN	ОСНО	7
BLANCO	PURPLE	DIEZ	9
AZUL	YELLOW	UNO	2
AMARILLO	WHITE	TRES	4
CAFE	GRAY	CINCO	6
ANARANJADO	BROWN	SIETE	0

BLACK

How many of each shape is there.

GRIS

Write the numbers in Spanish.



NUEVE



Color the frog VERDE.









